

Biological Forum – An International Journal

14(4a): 462-466(2022)

ISSN No. (Print): 0975-1130 ISSN No. (Online): 2249-3239

Bio Efficacy of Bio-pesticides and Insecticides against Defoliators of *kharif* Groundnut

Dahiphale K.D.^{1*}, Mutkule D.S.² and Ambilwade P.P.³

¹Junior Entomologist, Oil Seed Research Station, Latur (Maharashtra), India. ²Junior Entomologist (Former), Oil Seed Research Station, Latur (Maharashtra), India. ³Junior Research Assistant, Oil Seed Research Station, Latur (Maharashtra), India.

> (Corresponding author: Dahiphale K.D.*) (Received 29 September 2022, Accepted 16 November, 2022) (Published by Research Trend, Website: www.researchtrend.net)

ABSTRACT: India is the second largest producer of groundnut in the world but has very low productivity as compare to other countries. Pests and diseases incidence are the major reason for low productivity of groundnut in India An experiment was conducted at Oil Seed Research Station, VNMKV, Latur (Maharashtra, India) during kharif 2019 to 2021 to study the evaluation of insecticides for the management of Helicoverpa armigera (Hubner) and Spodoptera litura (Fabricius) infesting groundnut under field condition. Insecticides evaluated in the present experiment were Bt-127 SC @3ml/lit, Delfin (Bt commercial formulation) @1g/lit, Quinalphos 25 EC @ 2ml/lit and Chlorantraniliprole 18.5 SC @ 0.3ml/lit. Single sprays of respective insecticides were applied on appearance of early instars of lepidopteran pests. The observations were recorded on population of defoliators larvae per randomly selected 5 plants per treatment. The results revealed that all the four insecticidal treatments were significantly superior over untreated control in reducing the infestation of both defoliator pests of groundnut. However, chlorantraniliprole 18.5 SC was significantly most effective among four insecticides tested. The three years pooled data also showed, significantly higher dry pod yield (1770 kg/ha) of groundnut in Chlorantraniliprole 18.5 SC @ 0.3ml/lit, however, it was found at par with treatments Bt-127 SC @3ml/lit (1579) and Quinalphos 25 EC @ 2ml/lit (1566 kg/ha). The highest ICBR (1:20.35) was recorded in treatment Quinalphos 25 EC @ 2ml/lit, followed by Bt-127 SC @3ml/lit (1:18.07).

Keywords: Bio efficacy, Groundnut, Helicoverpa armigera, Spodoptera litura.

INTRODUCTION

Groundnut (Arachis hypogaea L.) is native of South America and valuable cash crop for millions of small scale farmers in the semi-arid tropic It is one of the most important oil seed crops grown in India contributes about 30% of the total domestic supply of oil. In India groundnut is mainly grown as rainfed crop by resource poor farmers. World's statistics revealed that India has the largest groundnut growing area in the world and is the second largest producer after china. Gujarat, Andhra Pradesh, Tamil Nadu, Rajasthan, Karnataka and Maharashtra are the major groundnut growing states of India and together account for about 90% of the national area under groundnut. In India, groundnut crop is cultivated in kharif, rabi and summer seasons on an area of about 55.711 lakh hectares with the production of 102 lakh tons and productivity of 1831kg/ha in 2020-21 (Anonymous 2022). Though, India ranks first in area under groundnut cultivation and

is the second largest producer in the world. As far as the groundnut productivity is concern, India has very low productivity as compare to other countries like USA (4118.6kg/ha), China (3674.1kg/ha), Brazil (3654.2kg/ha), Egypt (3290.8kg/ha), Turkey (3886.6kg/ha), Taiwan (3160.80kg/ha), Argentina (2928.6kg/ha), and Sri Lanka (2065.5kg/ha) (Anonymous, 2020). The reason for low productivity of groundnut in India is due to biotic and abiotic stresses during crop growth. Pests and diseases are the major biotic stresses for groundnut production.

In recent years, tobacco caterpillar, *Spodoptera litura* (Fab.) and American bollworm, *Helicoverpa armigera* (Hubner) has emerged as a major pest of groundnut in India causes about 26 to 100% yield loss under field conditions (Dhir *et al.*, 1992). This pest has acquired resistance to many of conventional and currently available insecticides. Hence there is a need to search for an alternate insecticide, which can fit in to farmer's budget as well in Integrated Pest Management

Dahiphale et al., Biological Forum – An International Journal 14(4a): 462-466(2022)

(IPM) programme. As per the available literature, bioefficacy of various insecticides and bio-pesticides against the above two pests were studied by many entomologist (Gadhiya et al., 2014; Chandrayudu et al., 2015; Kumar et al., 2015; Venkataiah et al., 2015; Devaki et al., 2020; Waykule et al., 2020; Sreekanth et al., 2021; Matcha et al., 2021; Pawar et al., 2022). The present studies were conducted in search of most effective as well as economic insecticide against defoliators of groundnut at field conditions.

MATERIALS AND METHODS

The studies on "Bio efficacy of bio-pesticides and insecticides against defoliators of kharif groundnut." were conducted during consecutive three years from 2019 to 2021 in Kharif season at Oilseed Research Station, Latur, Maharashtra, India. The experiment was conducted under field condition in a randomized block design (RBD) with five treatments including untreated control with four replications. Groundnut variety was sown in a gross plot of $4.2m \times 5 m$ (LGN-1) maintaining net plot of 3.6 m \times 4.8m. The row to row distance of 30 cm and plant to plant distance of 10 cm was maintained. The dose of fertilizer at the rate of 20 kg N, 40 kg P₂O₅ and 40 kg K₂O per hectare was given at the time of sowing. The crop was grown under protective irrigation. The treatments of different insecticides viz., Bt-127 SC @3ml/lit (From IIOR, Hyderabad). Delfin (Bt commercial formulation) @1g/lit, Quinalphos 25 EC **(***a*) 2ml/lit, Chlorantraniliprole 18.5 SC @ 0.3ml/lit. were applied on appearance of early instars of lepidopteran pests using manually operated knapsack sprayer. The observations on total number of Spodoptera litura and Helicoverpa armigera larvae were recorded per five plant from each on top, middle and bottom leaves of five randomly selected plants from each treatment at one day before treatment and 10 days after application of insecticidal treatments. Dry pod yield was recorded after harvest; incremental cost benefit ratio was also calculated. The data were analyzed statistically and necessary conclusions were drawn.

RESULTS AND DISCUSSION

Spodoptera litura: As per the data given in the Table 1 and depicted in Fig. 1. revealed that the population of Spodoptera litura (per five plant) before insecticidal treatments were statistically non significant and ranged between 1.29 to 1.61,1.80 to 2.25, 1.59 to 1.68 and 1.59 to 1.83 per five plant during all the three consecutive kharif seasons of 2019 to 2021 and pooled analysis respectively.

However, after 10 days of insecticidal spray the population of S. litura were significantly varied among all the treatments. All the insecticidal treatments were significantly superior over untreated control. The minimum population of S. litura (0.11,0.28,0.43 and 0.27 per five plant) were recorded in the treatment T_4

(Chlorantraniliprole 18.5 SC @ 0.3ml/lit) during all the three consecutive kharif seasons and pooled analysis respectively, which was significantly superior over rest of the treatments except kharif 2021 in which the treatment T₃ (Quinalphos 25 EC @ 2ml/lit) was at par with the same. The maximum population of S. litura (2.24, 2.55, 1.91 and 2.23 per five plant) were recorded in untreated control during all the three consecutive kharif seasons and pooled analysis respectively. Similar results were recorded by Gadhiya et al. (2014), who noticed that chlorantraniliprole (0.006%), spinosad (0.018%) and emamectin benzoate (0.002%) were higher effective and statistically at par with each other in protecting the groundnut crop from the infestation of H. armigera and S. litura. Kumar et al. (2015); Venkataiah et al. (2015) also reported the same results. Devaki et al. (2020) also reported that B. thuringiensis based biopesticides are effective in controlling S. litura. Helicoverpa armigera: The data pertaining to the population of *H. armigera* presented in Table 2 and depicted in Fig. 2 revealed that, population of H. armigera before insecificidal spray was uniformely distributed in all the treatments and found statistically non significant which was varied between 0.82 to 1.44, 0.90 to 1.45, 1.10 to 1.30 and 1.06 to 1.31 per five plant in all the three consecutive kharif seasons of 2019 to 2021 and pooled data respectively.

Whereas, after 10 days of insecticidal spray all the insecticidal treatments were significantly effective over untreated control in reducing the population of H. armigera. Among them the minimum population of H. armigera (0.13, 0.20, 0.37 and 0.23 per five plant) were recorded in the treatment T₄ (Chlorantraniliprole 18.5 SC @ 0.3ml/lit) during all the three consecutive *kharif* seasons and pooled analysis respectively, which was significantly superior over rest of the treatments except kharif 2021 in which the treatment T_3 i.e. Quinalphos 25 EC @ 2ml/lit (0.55 per 5 plant) and treatment T₁ i.e. Bt-127 SC @3ml/lit (0.62 per five plant) were at par with the same. The maximum population of *H. armigera* (2.28, 1.50, 1.58 and 1.79 per five plant) were recorded in untreated control during all the three consecutive kharif seasons and pooled analysis respectively. Waykule et al. (2020) reported that chlorantranilliprole 0.0185 per cent was most effective for managing gram pod borer larvae population on groundnut with Significantly higher seed vield (3286 kg/ha).

Pod yield (kg/ha) : As per the data given in the Table 3 and depicted in Fig. 3, among all the five treatments the per hector yield of dry groundnut pod were ranged from 1121 to 1866, 999 to 1771, 1021 to 1672 and 1047 to 1770 kg/ha in all the three consecutive kharif seasons and pooled data respectively. All the four insecticidal treatments were significantly superior over untreated control in respect of dry pod yield. The treatment T₄ (Chlorantraniliprole 18.5 SC @ 0.3ml/lit) recorded highest yield (1866, 1771, 1672 and

Dahiphale et al.,

Biological Forum – An International Journal 14(4a): 462-466(2022)

1770kg/ha) in all the three consecutive *kharif* seasons and pooled data respectively which was significantly superior over rest of the treatments except *kharif* 2021 in which treatment T_1 *i.e.* Bt-127 SC @3ml/lit (1579kg/ha) and the treatment T_3 *i.e.* Quinalphos 25 EC @ 2ml/lit (1566kg/ha) were at par with the same. Chandrayudu *et al.* (2015) conducted field experiment at Department of Entomology, S.V. Agricultural College, ANGRAU, Tirupati- and concluded that NPV (*S. litura*) @ 250 LE ha⁻¹ and *Bacillus thuringiensis* (*Bt*) sprays were significantly effective in reducing larval population, leaf damage and resulted in significant increase in dry pod yield and cost benefit ratio.

Incremental Cost Benefit Ratio (ICBR): The data presented in Table 3 showed that, among the four

insecticidal treatments the ICB ratio were ranged from 12.25 to 23.05, 11.72 to 22.58, 9.40 to 17.38 and 11.12 to 20.35 in all the three consecutive *kharif* seasons and pooled data respectively. The treatment T₃ (Quinalphos 25 EC @ 2ml/lit) recorded highest ICB ratio (23.05, 22.58 and 20.35) in two consecutive *kharif* seasons 2019 and 2020 as well as pooled data respectively. The treatment T₁ (Bt-127 SC @3ml/lit) was the next best treatment with higher ICB ratio (18.04, 18.80 and 18.07) in above respective seasons. However in the year 2021, the treatment T₁ (Bt-127 SC @3ml/lit) reported highest ICB ratio (17.38) which was closely followed by and the treatment T₃ *i.e.* Quinalphos 25 EC @ 2ml/lit (15.41). These variations are due to the cost existence of different costs for the treatments.

 Table 1: Effect of different insecticidal spray on Spodoptera litura infestation in groundnut (3 years pooled data kh.2019-2021).

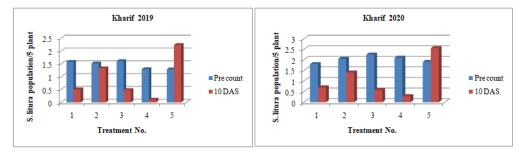
	Treatment details	Spodoptera litura population/m								
Tr. No.		Pre count				10 DAS				
		2019	2020	2021	Pooled mean	2019	2020	2021	Pooled mean	
1.	Bt-127 SC @3ml/lit	1.58 (1.44)	1.80 (1.51)	1.65 (1.46)	1.68 (1.47)	0.51 (1.00)	0.70 (1.09)	0.80 (1.14)	0.67 (1.08)	
2.	Delfin (Bt commercial formulation) @1g/lit	1.33 (1.35)	2.05 (1.59)	1.50 (1.41)	1.63 (1.46)	1.52 (1.41)	1.40 (1.38)	0.95 (1.20)	1.29 (1.33)	
3.	Quinalphos 25 EC @ 2ml/lit	1.61 (1.45)	2.25 (1.66)	1.63 (1.45)	1.83 (1.53)	0.48 (0.99)	0.58 (1.03)	0.67 (1.08)	0.57 (1.03)	
4.	Chlorantraniliprole 18.5 SC @ 0.3ml/lit	1.30 (1.34)	2.10 (1.61)	1.68 (1.47)	1.69 (1.48)	0.11 (0.78)	0.28 (0.88)	0.43 (0.96)	0.27 (0.88)	
5.	Untreated control	1.29 (1.34)	1.90 (1.55)	1.59 (1.44)	1.59 (1.46)	2.24 (1.65)	2.55 (1.74)	1.91 (1.55)	2.23 (1.65)	
SE <u>+</u>						0.05	0.04	0.05	0.05	
CD at 5%		NS	NS	NS	NS	0.16	0.14	0.16	0.11	
	CV %					10.00	7.20	9.06	6.20	

Table 2: Effect of different insecticidal spray on *Helicoverpa armigera* infestation in groundnut.

	Treatment details	Helicoverpa armigera population/m								
Tr. No.		Pre count				10 DAS				
11.110.		2019	2020	2021	Pooled mean	2019	2020	2021	Pooled mean	
1.	Bt-127 SC @3ml/lit	1.18 (1.29)	0.90 (1.18)	1.10 (1.26)	1.06 (1.25)	0.51 (1.00)	0.50 (0.99)	0.62 (1.05)	0.54 (1.02)	
2.	Delfin (Bt commercial formulation) @1g/lit	1.44 (1.37)	1.25 (1.32)	1.15 (1.28)	1.28 (1.33)	1.62 (1.44)	0.70 (1.09)	0.70 (1.09)	1.01 (1.22)	
3.	Quinalphos 25 EC @ 2ml/lit	1.19 (1.29)	1.45 (1.39)	1.30 (1.34)	1.31 (1.35)	0.48 (0.99)	0.40 (0.95)	0.55 (1.02)	0.48 (0.99)	
4.	Chlorantraniliprole 18.5 SC @ 0.3ml/lit	0.74 (1.11)	1.30 (1.34)	1.28 (1.33)	1.10 (1.27)	0.13 (0.79)	0.20 (0.84)	0.37 (0.93)	0.23 (0.86)	
5.	Untreated control	0.82 (1.15)	1.40 (1.36)	1.20 (1.30)	1.14 (1.28)	2.28 (1.66)	1.50 (1.41)	1.58 (1.44)	1.79 (1.51)	
	SE <u>+</u>					0.06	0.03	0.05	0.05	
	CD at 5%		NS	NS	NS	0.17	0.10	0.13	0.10	
	CV %					10.26	6.00	8.18	6.19	

Tr. No.	Treatment details	Yield (kg/ha)				ICBR				
		2019	2020	2021	Pooled mean	2019	2020	2021	Pooled mean	
1.	Bt-127 SC @3ml/lit	1620	1557	1559	1579	18.04	18.80	17.38	18.07	
2.	Delfin (Bt commercial formulation) @1g/lit	1598	1503	1315	1472	13.51	13.26	7.39	11.39	
3.	Quinalphos 25 EC @ 2ml/lit	1678	1583	1436	1566	23.05	22.58	15.41	20.35	
4.	Chlorantraniliprole 18.5 SC @ 0.3ml/lit	1866	1771	1672	1770	12.25	11.72	9.40	11.12	
5.	Untreated control	1121	999	1021	1047					
	SE <u>+</u>		52.38	75.47	131.24					
	CD at 5%		154.52	223.38	274.69					
	CV %		7.06	10.78	12.49					
Per hector cost of Inputs (2021): Bt-127 SC-Rs.910, Delfin- Rs.1368, Quinalphos 25 EC- Rs.700, Chlorantraniliprole 18.5 SC- Rs.2900										
Lobour charges : 370/day, Cost of output (pod): Rs.5200/q										

Table 3: Effect of different insecticidal spray on yield in groundnut.



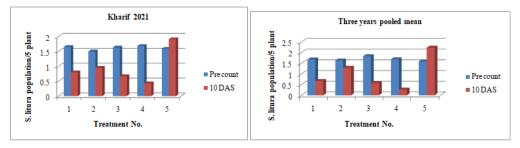


Fig. 1. Effect of different insecticidal spray on *S. litura* infestation in groundnut (3 years pooled data kh.2019 - 2021).

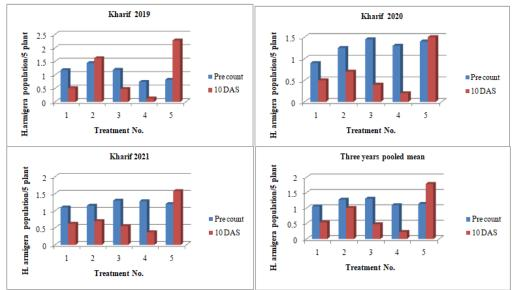


Fig. 2. Effect of different insecticidal spray on *H. armigera* infestation in groundnut (3 years pooled data kh.2019 - 2021).

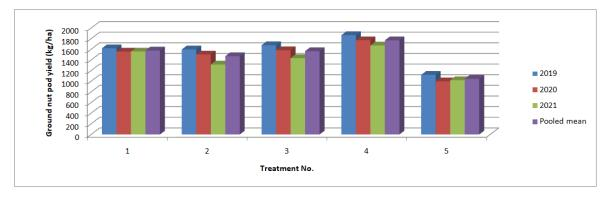


Fig. 3. Effect of different insecticidal spray on yield in groundnut.

CONCLUSION

From the present studies it is concluded that all the four insecticidal treatments, were more effective than untreated control in reducing the *S. litura* and *H. armigera* larval population under field condition, among which chlorantranilliprole 18.5 SC @ 0.3ml/lit was found extremely effective for controling larval population of *S. litura* and *H. armigera* with highest dry pod yield of groundnut.

FUTURE SCOPE

The new formulation of Bt *i.e.* Bt-127 SC formulated by Indian institute of oil seed research (IIOR),Hyderabad was also effective as well as economic bio pesticide against defoliators of groundnut at field conditions, can be used as a eco-friendly alternative to chlorantranilliprole 18.5 SC to avoid development of insecticidal resistance in the pests and environmental hazards.

Conflict of Interest. None.

REFERENCES

Anonymous (2022), website www.agricoop.gov.in

Anonymous (2020). website www.astasbig.com.

- Chandrayudu, E., Murali Krishna, T., John Sudheer, M., Sudhakar, P. and Vemana, K. (2015). Bio-efficacy of certain botanicals and bio-pesticides against tobacco caterpillar, *Spodoptera litura* Fab. in *rabi* groundnut *Journal of Biological Control*, 29(3), 131-133.
- Devaki, K., Murali Krishna, T. and Hariprasad, K. V. (2020). Comparative efficacy of native *Bacillus thuringiensis* strains in two different sprayable formulations against *Spodoptera litura* in groundnut. *Journal of Entomology and Zoology Studies*, 8(3), 107-112.
- Dhir, B. C., Mohapatra, H. K. and Senapati, B. (1992). Assessment of crop loss in groundnut due to

Spodoptera litura (F.). Indian Journal Plant protection, 20, 215-217.

- Gadhiya, H. A., Borad, P. K. and Bhut, J. B. (2014). Effectiveness of synthetic insecticides against *Helicoverpa armigera* (Hubner) Hardwick and *Spodoptera litura* (Fabricius) infesting groundnut. *The Bioscan*, 1(9), 23-26.
- Kumar Nukala Naveen, Acharya, M. F., Srinivasulu D. V. and Sudarshan P. (2015). Bioefficacy of Modern Insecticides against Spodoptera litura Fabricius on Groundnut. International Journal of Agriculture Innovations and Research, 3(4), 573-577.
- Matcha Navya, Duraimurugan, P. and Bhowmik, A. K. (2021). Effect of spinetoram 11.7SC and some newer chemicals against *Spodoptera litura* (F.) on soybean. *Biological forum an International Journal*, *13*(2), 720-724
- Pawar Renuka, D., Undirwade, D. B., Kulkarni, U. S., Mohril, M. P., Kolhe, A. V. and Borkar, S. L. (2022). Effect of local *Bacillus thuringiensis* isolates on life stages of *Helicoverpa armigera* (Hubner) and *Spodoptera litura* (Fabricus). *Biological Forum an International Journal*, 14(4), 961-968.
- Sreekanth, M., Prasada Rao G.M.V., M. Lakshmi, M. S. and Ramana, M. V. (2021). Impact of different insecticidal modules on pod borercomplex in pigeonpea. *Biological forum an International Journal*, 13(3a), 374-379.
- Venkataiah, M., Anil Kumar B. and Sreedhar Chauhan (2015). Efficacy of newer insecticides against Spodoptera litura in groundnut (Arachis hypogaea L.) Journal of Oilseeds Research, 32(2), 152-154.
- Waykule, P. K., Mutkule, D. S., Jadhav, A. S., Dhormare, A. P. and Bankar, D. R. (2020). Bio-efficacy of Different Insecticides against *Spodoptera litura* on Groundnut. *International Journal of Current Microbiology and Applied Sciences*, 12(9), 1697-1708.

How to cite this article: Dahiphale K.D., Mutkule D.S. and Ambilwade P.P. (2022). Bio Efficacy of Bio-pesticides and Insecticides Against Defoliators of *kharif* Groundnut. *Biological Forum – An International Journal*, *14*(4a): 462-466.